

QUICKDRAIN SQUAREDRAIN DRAIN BODIES TECHNICAL SPECIFICATION

DESCRIPTION

The SquareDrain drain bodies are made of 18 gauge 304 stainless steel. They are available in three sizes; 4", 5" and 6", and in multiple finish options including Brushed Gold, Brushed Stainless Steel, Matte Black, Oil Rubbed Bronze, and Polished Rose Gold, Polished Stainless Steel. The drain capacity for the 2" outlet shall be 10 GPM in a shower pan with curb.

APPLICATIONS/USES

- Industrial, commercial and residential showers
- Gang showers
- Pet Showers

SUITABLE SUBSTRATES (INTERIOR ONLY)

- Concrete
- Exterior glue plywood
- Cement backer board**
- OSB or Avantech

**Consult cement backer board manufacturer for specific installation recommendations

DRAIN ASSEMBLY INCLUDES

304 Stainless Steel Drain Body, 2" Threaded Outlet Adaptor with O-ring, Cover Removal Key and Debris Basket.



REQUIRED PART (NOT INCLUDED)

304 SS Drain Cover is not included and is required for assembly. Please see SquareDrain Covers Technical Specification for finishes and designs.

OPTIONAL ACCESSORIES:

Drains & Flanges

- Oatey 130-Series Drain
- Universal Flange Adaptor Kits for new construction and renovations

Shower Pan Accessories:

Pre-sloped PET Pans and Curbs

Waterproofing Accessories

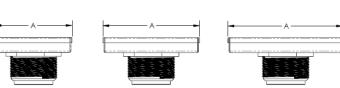
 Preformed Corners and Curb Covers for topical liquid, Topical Sheet Fabric & Accessories, Oatey[®] PVC/CPE Liner and X-15 Adhesive

Job Name Location		Item #
Engineer	Contractor	
P0 #	Tag	
Representative		

APPROVALS AND LISTINGS

Before installing QuickDrain USA system, check with your local building department/plumbing inspector to ensure compliance with the local building codes. QuickDrain USA LLC is not responsible for any conflicts with local building codes. QuickDrain USA LLC is not responsible for improper installation of any part of the assembly or the waterproofing membrane. Dimensions are subject to manufacturer's tolerance and can change without notice.

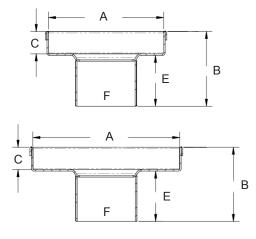


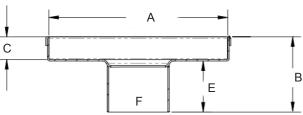


CPD05

CPD04

CPD06





DIMENSIONS

[A]:	Width:	4", 5", 6"	[E]:	Hub Height	1.65"
[B]:	Height:	2.43"	[F]:	Hub Diameter (OD)	2"
[C]:	Depth	0.73"	[G]:	Material Thickness	18GA

Access BIM/Revit content through www.LRBrands.com/QuickDrain



SQUAREDRAIN VERTICAL WASTE OUTLET WITH PET POINT PAN AND SHEET WATERPROOFING

QUICKDRAIN SQUAREDRAIN DRAIN BODIES TECHNICAL SPECIFICATION

PRODUCT SELECTOR

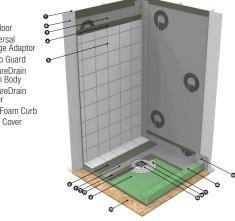
\checkmark	PRODUCT NUMBER	DESCRIPTION	FINISH				
DRAIN BODY ONLY							
	CPD04	4" Drain Body	Brushed Stainless Steel				
	CPD04-BG	4" Drain Body	Brushed Gold				
	CPD04-MB	4" Drain Body	Matte Black				
	CPD04-ORB	4" Drain Body	Oil Rubbed Bronze				
	CPD04-PRG	4" Drain Body	Polished Rose Gold				
	CPD05	5" Drain Body	Brushed Stainless Steel				
	CPD05-BG	5" Drain Body	Brushed Gold				
	CPD05-MB	5" Drain Body	Matte Black				
	CPD05-ORB	5" Drain Body	Oil Rubbed Bronze				
	CPD05-PRG	5" Drain Body	Polished Rose Gold				
	CPD06	6" Drain Body	Brushed Stainless Steel				
	CPD06-BG	6" Drain Body	Brushed Gold				
	CPD06-MB	6" Drain Body	Matte Black				
	CPD06-ORB	6" Drain Body	Oil Rubbed Bronze				
	CPD06-PRG	6" Drain Body	Polished Rose Gold				

1.	Stud Wall	10.	Subfloor
2.	Wall Board	11.	Universal
3.	Sheet Wall		Flange Adaptor
	Waterproofing	12.	Weep Guard
4.	Thinset (for wall tile)	13.	SquareDrain
5.	Wall Tile and Grout		Drain Body
6.	Thinset	14.	SquareDrain
7.	Sheet Shower Pan		Cover
	Waterproofing	15.	PET Foam Curb

- 16. Curb Cover
- Counter-sloped PET Foam Point



8.



SQUAREDRAIN VERTICAL WASTE OUTLET WITH **REINFORCED CONCRETE SLOPE AND SHEET** WATERPROOFING

- 10. Subfloor 2. Wall Board
 - 11. Universal Flange Adaptor
 - 12. Weep Guard

16. Curb Cover

- 13. SquareDrain Drain Body 4. Thinset (for wall tile)
- 5. Wall Tile and Grout 14. SquareDrain Cover
- 6. Thinset Sheet Shower Pan 15. PET Foam Curb
 - Waterproofing
- Reinforced Concrete Slope 8.
- 9. Thinset

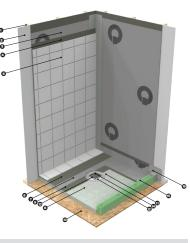
1. Stud Wall

3.

7

Sheet Wall

Waterproofing



SOUAREDRAIN VERTICAL WASTE OUTLET WITH PET POINT PAN AND SHEET WATERPROOFING FOR CURBLESS AND ADA SHOWERS



Access BIM/Revit content through www.LRBrands.com/QuickDrain

Oatey Supply Chain Services, Inc. 20600 Emerald Parkway, Cleveland, OH 44135 800.321.9532 | LRBrands.com

L. R. B R A N D S_{π}