

L. R. B R A N D S_{M}

AN OATEY INNOVATION

Elevate your shower design.

Sophisticated Style

Design is an integral part of the QuickDrain experience. *Elegance and performance* working together in tandem, a seamless blend of style and engineering.

Innovative Shower Solution

Beautiful design is one thing. Pairing it with superior performance is another. Every engineering and design choice was intended to make QuickDrain as efficient as it is appealing and are flexible for use at the job site. With pre-sloped PET panel kits, QuickDrain shower systems can be installed in a matter of hours.

Sustainability

As part of our commitment to minimize our environmental footprint, we use 100% recycled plastic bottles (Polyethylene Terephthalate or PET) to manufacture our QuickSlope shower panels. These non-reactive, economical and shatterproof parts do not degrade over time and perform even under the toughest conditions at 145 PSI.

The Future of Curbed and Curbless

QuickDrain can be installed with a curbless entrance, creating an *easy, seamless transition* from dry to wet areas in the bathroom. It is also an attractive choice for showers with a curb *serving as the barrier* between the shower pan and the rest of the bathroom floor.



SQUAREDRAIN


Square Drain is an elevated point drain shower system that stands out from the rest for its design, ease of use and versatility – helping homeowners, designers and installers create a spa-like bathroom experience.

SHOWERLINE & PROLINE

From wall-to-wall, QuickDrain linear drain systems provide total surface coverage, improving water evacuation. With a variety of styles to choose from, there are a myriad of ways our linear systems can turn the average bathroom into a welcome break from the everyday.

WALLDRAIN


WallDrain offers the ultimate in shower luxury and design innovation, pushing performance to its limit. Because WallDrain is built into the wall instead of the floor surface, it offers a totally concealed and sleek look. You've never seen a drain like this before!



Complete your shower with the perfect finishing touches.

From modern designs to transitional trends, add the perfect finishing touches to your shower design with one of QuickDrain's decorative drain covers.

Explore our trend guide to inspire your next project.









PROLINE
Deco Polished Gold

Complement your style.

QuickDrain's decorative drain covers and finishes take your design to the next level.



PROLINE Stream Brushed Gold



PROLINE Tile-In



Cosmo Matte Black

Bold statements.

Matte Black and Polished Black








Striking metallics.

Brushed Gold, Polished Gold, Polished Rose Gold, and Oil Rubbed Bronze







Sleek stainless steel.

Brushed Stainless Steel and Polished Stainless Steel









Barely even there.

Tile-in







Complete your look with the perfect finish.



POLISHED BLACK



MATTE BLACK



OIL RUBBED BRONZE



POLISHED GOLD



BRUSHED GOLD



POLISHED ROSE GOLD



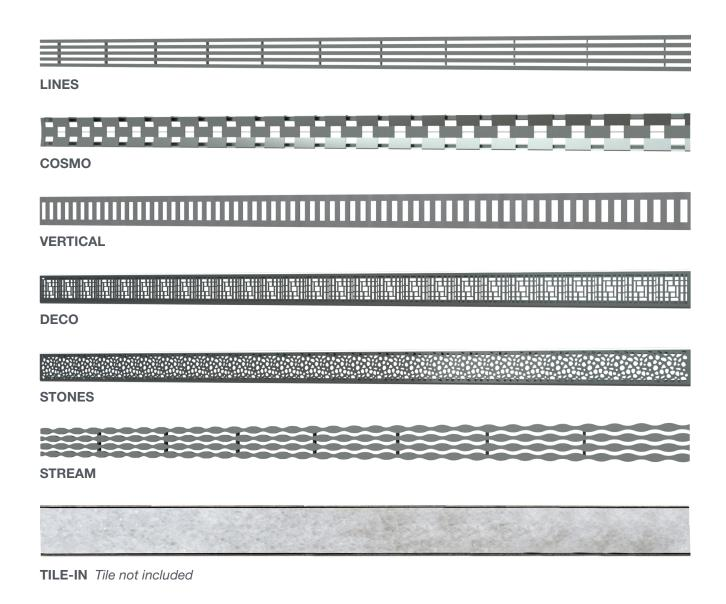
POLISHED STAINLESS STEEL



BRUSHED STAINLESS STEEL

All decorative covers are available in a variety of sizes to complement your shower space. SquareDrain cover designs may vary by size. Browse **LRBrands.com/QuickDrain** to view all design and finish combinations.

Cover designs for every style.





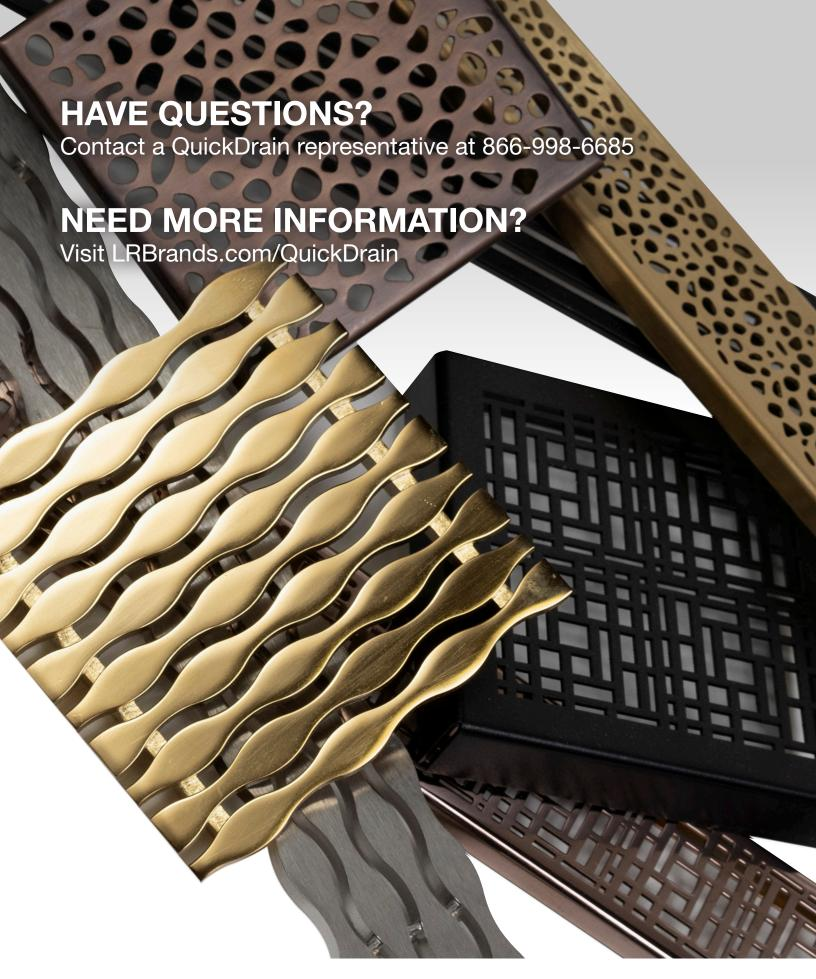






DECO STONES

TILE-IN Tile not included



deliver quality. build trust. improve lives.